

EVS Learning Notebook





The Youthpass is not only a certificate, is a learning process.











Editorial information

Edited by the Spanish National Agency for the "Youth in Action" programme.

Spanish Institute for Youth

C/ José Ortega y Gasset, 71 28006 Madrid. Tf: (34) 91 782 78 23 juventudenaccion@injuve.es www.juventudenaccion.injuve.es

Content written by:

Patricia Eguía, Francisco Cañizares y Álvaro Díaz (Childhood and Youth Leisure Time Coordinator of Vallecas).



Content writing supported by:

The General Directorate for Youth and Sports of the Autonomous Community of Madrid.

The contents of the present "EVS Learning Notebook" originate from the seminar "EVS Gave me a JOB!", held in June 2013 in Cercedilla, Madrid, within the framework of action 4.3 of the Youth in Action programme, in collaboration with the General Directorate for Youth and Sports of the Autonomous Community of Madrid, by the Childhood and Youth Leisure Time Coordinator of Vallecas

Graphic design:

Adrián Aguayo. Social Participation and Management Foundation.

This notebook has been funded with support from the European Commission. This publication is the sole responsibility of its authors. The Commission is not responsible for the use made of the information in this document.

Index

3	After the Mid-Term Evaluation	35
4	Competence	38
5	Reviewing your learning goals	40
6	Rethinking your learning goals	41
9	Writing down what I have learned	46
10	Reviewing your learning goals	47
11	Writing down what I have learned	52
12	Final evaluation of learning goals	53
16	Analise the way you learn	54
17	Turn your learning outcomes into competences	55
18	Writing my Youthpass	56
24	The use of these learning outcomes	59
25	End of the process	60
26	Bibliography	61
33	Notes	62
34	Editorial information	64
	4 5 6 9 10 11 12 16 17 18 24 25 26 33	4 Competence 5 Reviewing your learning goals 6 Rethinking your learning goals 9 Writing down what I have learned 10 Reviewing your learning goals 11 Writing down what I have learned 12 Final evaluation of learning goals 16 Analise the way you learn 17 Turn your learning outcomes into competences 18 Writing my Youthpass 24 The use of these learning outcomes 25 End of the process 26 Bibliography 33 Notes

EVS learning notebook!



"The Youthpass is not only a Certificate, is a Learning Process".



Congratulations

If you are reading these lines, this means that you are participating in the European Voluntary Service (EVS). Congratulations!

During your EVS, you will live a learning experience while volunteering and collaborating within an organisation.

Apart from living an international experience, a service experience within your activities, you can benefit much more from your EVS by organising your own learning process.

This notebook gives you tips for planning and gathering up whatever you learn. However, the way you do it is very personal and you are the one to decide which is the most suitable for you.

The methodology used in this notebook is only a suggestion. It is not compulsory and nobody is going to review it. It is only for you!

learning process.

Here you can find other ways to develop your Youthpass process:

http://youthpassprocess.eu/another useful tools/





How to use this notebook?

This guide has three parts divided by different colours and symbols:



GREEN PAGES - INFORMATION: To clarify concepts and encourage you to learn more about each subject suggesting links, alternatives, etc.



BLUE PAGES -REFLECTION: To encourage you to reflect accordingly on different moments of your EVS.



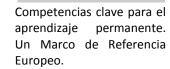
ORANGE PAGES - CALENDAR: An agenda to plan and gather up important moments that you are living. Use as many pages as the number of months of your project.





Bibliografía Bibliography









Learning to learn. Handbook for facilitators.




Youthpass Guide.



Youthpass in the EVS training cycle.



Youthpass Unfolded.



The Youthpass process and Learning to Learn. Some ideas for practitioners.

End of the process

In page 11, while talking about "Learning to learn", we mentioned that "within your EVS you can have the control", take your own decisions so that your EVS can be a much more complete and intense experience.

Likewise, you can just "live" your learning or you can make this learning experience much more complete and deeper by experimenting, reflecting, conceptualizing and putting into practice what you have learned.

During your EVS and through these pages, we hope that you have lived a real Youthpass learning process, by experimenting, reflecting on your learning and identifying it... This is how **you develop your competence** of "Learning to learn".

Therefore, now that your EVS experience is over, we encourage you to apply what you have learned during these months in your future life, and, most importantly, to keep an organised and conscious learning process during your whole life... the reflection pathway that you have lived in the "Youthpass process notebook" won't stop here: use it for the rest of your life. It is the pathway to lifelong learning.



Learning in EVS

During many years of our life, we learn within the world of **formal education**: in primary school, high school or university. The education system decides what you have to learn, how you have to learn it, and evaluates whether you have learned it or not. In the end, you receive a certificate that validates your learning.

Within your EVS experience, you will go through a **non-formal learning process**. There won't be any teacher, just some accompanying person or a person that will give you support during the process. The learning adapts to your own interests, since you will participate in the planning, organisation and evaluation of the process.

As through our entire life, **informal learning** is also present during the EVS experience. This learning is not structured or planned, it takes place unintentionally within your environment and while relating with other persons: during a conversation, while having a cup of coffee, while doing your grocery in the supermarket, or just walking through the streets of a different country, while watching a movie, through media...



If you want to learn more about these definitions, you can visit this webpage:

http://youthpassprocess.eu/learning_in_evs/



Before departure...

Even before arriving to your host country, you will have already learned some things, probably without even noticing it: for instance, find a project in which to participate, prepare your CV and motivation letter, stay motivated while waiting for the confirmation, learn the language of the country...

It might be a good idea to dedicate some minutes in order to think of what you have learned before departure and then you can write it down inside the bubbles above if you want to.

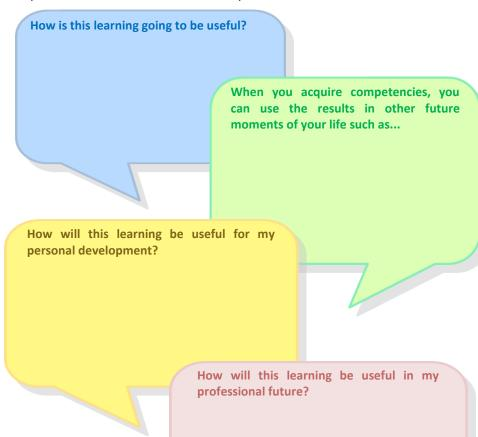


If you want to see what other volunteers have said about what they had learned before departure, you can visit this webpage:

http://youthpassprocess.eu/before departure/

The use of these learning

Now that you know which competences you have developed within your EVS experience and you have almost finished your Youthpass process, it is time to take it one step further and think...







Social and civic competence **Learning to learn competence** entrepreneurship expression

If you want to, you can write down the things you have done since you arrived and during your first EVS moments.

Month:	Saturday Sunday	You can write down whatever you want, whatever has been significant for you From taking the bus to the first time you spoke in public in another language, a powerpoint presentation about your country, ma-				
Year:	Friday	significant for you	•			
ırning since	Thursday	ever has been guage, a powe	t			
eflect on your lec	Wednesday	ou want, whate in another lar	atever you wan			
is important to r fyour EVS"	Tuesday Wednesday Thursday	wn whatever y spoke in public	t money Wha			
"I think that it is important to reflect on your learning since the beginning of your EVS"	Monday	You can write dor the first time you	naging your pocket money Whatever you want.			





Communication in mother tongue	Communication in foreign languajes
Mathematic competence and basic competence in science and technology	Digital competence



56

Writing down my Youthpass

After all this process you have experimented, it's time you write down the competences you have acquired on your Youthpass. Before starting to draft your Youthpass:

Þ	For whom are you writing your Youthpass? Who is going to read your Youthpass?
þ	How do you want to use your Youthpass?
þ	Which languages do you want to write it in?

Remember that your mentor supports you during the process of reflection and creation of your Youthpass and he/she is going to put his/her signature on it.


Also remember that it is necessary to write down each competence. Be brief and concise, and mostly, be honest.



Newcomers...

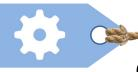
You may have written down some things related to sharing accommodation in your new home, or the culture of the country, or about the arrival at the organisation.

Having in mind the experiences you have written about, you can use this space below to write down what you have learned since your arrival.



If you want to see what other volunteers have learned during their first weeks, you can visit this webpage:

http://youthpassprocess.eu/during the first month



On-arrival training

The On-arrival Training is a course in which you may have met other volunteers that share the same situation with you.

Probably, it must have been quite intense and you have lived and learned a lot of things... it might be useful to write on this page the things you have learned (from other persons, during the sessions, in the village or town where the course was held...):



Turn your learning outcomes into competences

It's time you write down the competences you have acquired in your Youthpass. It could be useful to draw a list of every learning outcome you have been gathering up on pages 39, 46, 52 and find out which competences they correspond to.

Learning outcome	Learning competence

*

Analyzing the way you learn

Through all these pages, you have reflected on what you learn and **how you learn it**. Did your learning style evolve?

You can review the conclusions that you had written about your learning process on page 13 and also review your **answers on the column "how you learned"** in the table where you have reflected on what you learned, on pages 24, 33, 46, 52 and draw your conclusions:

	Did your style change?
<u> </u>	How do you soo yourself during the learning process?
7	How do you see yourself during the learning process?
Þ	Did you learn how to adapt to different ways of learning? Did you learn how to adapt your learning style to different situations?
	The answer to al these questions:

learn".

L2L Learning to Learn

During your EVS, you have the control over how you live this experience; it's not about things "happening", it is about things "that you make happen"...

The same applies for the **learning** outcomes within your EVS: **a step further** that you can take if you feel like doing it. It consists in learning to analyse and to set your own learning goals, reflecting over your learning process and evaluate if you are meeting your goals and to which extent.



You may learn from the activities that you carry out within the organisation but also during your free time... **During your EVS, you are the one to look for your own learning opportunities!**

However, you don't have to do it on your own, you can count on the support of other colleagues, your mentor or other persons from your organisation... but remember, the most important thing is your personal interest and your own motivation.

We recommend a video that will motivate you for the L2L:

http://youthpassprocess.eu/I2I/



EVS learning notebook

Learning styles

Why do we talk about learning styles in this notebook?

(There are different learning styles. Here you can find some exercises to help you analyze the way your learn).

Because it is important to know that not everybody learns in the same way (Some persons prefer to study a language with books, whereas other persons prefer to learn it by talking with personas).

Because all learning styles are valid.

Because we don't always learn in the same way (it depends on the occasion or the subject, you might prefer to learn through a manual on Internet or through a group course.

Because it is important to know how you feel more comfortable learning, in order to be able to find the learning opportunities that best adapt to your style (if you are interested in history but you are not really fond of books, you can make a visit to a museum).

Because, although each one of us prefers to learn one or another way, sometimes we need to adapt to the circumstances of our own reality, and also, we can use this experience in order to learn, even if it is not our favorite learning style.



Do you want to find out which is your learning style? You can find various methods on this link:

http://youthpassprocess.eu/learning estyles/

Final evaluation of learning goals

or wasn't How can it be useful in ished?				
Why it was or wasn't accomplished?				
Grade of accomplishment (1-5)				
Goals				




Writing down what I have learnt

When reviewing what you did during the last weeks by reading your agenda can be a good moment to reflect on what you have learned during the last months.

What type of competence is it?				
When did I learn it?				
Who helped me in it?				
How did I learn it?				
What did I learn?				



You can use this space to write down your **reflections about your** learning style:






Year:


Remember that you can use this agenda to write down things that have happened to you, but also things you are going to do. It can be useful for planning your activities and plans within or out of your organisation...

lanning your activities and plans within or out of your organisation					
Sunday					
Saturday					
Friday					
Thursday					
Tuesday Wednesday Thursday					
Tuesday					
Monday					





Sunday			
Saturday			
Friday			
Thursday			
Tuesday Wednesday Thursday			
Tuesday			
lay			



Partners on the way

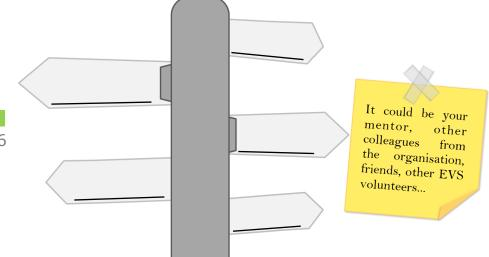
You don't have to live this learning process alone. There are persons that can accompany and support you, they can give you feedback, they can tell you how to improve or ask you questions that may help you to think, get inspired or motivated...


Your mentor plays a very important role in your learning process reflection. According to the Youth in Action programme, "The mentor is responsible for providing personal support and support during the learning/Youthpass process to the volunteer".

Moreoever, he/she is going to be the person who, in the end of your project, will validate your learning results in your Youthpass, through having a dialogue with you.

Remember that anyone can start a dialogue... if you need help or feedback... don't wait for the mentor to talk you about it... **take the first step!**

Draw a list of all the persons that can support you, in which way they can do it, when and how often you are going to meet them to talk about this process...







Learning interests

[=] "I learn more when I like what I learn".

It might be interesting to set your learning interests within your global EVS experience (your activities, your organisation, your life in a foreign country, your free time activities...

You can write down your learning interests inside the clouds below.

	NO N
	notebc
	9
	EVS learning notebook
Surely you have many interests and you might not interests and you might not	EVS
this is why you can use the following page to set some of those interests as your learning goals during your	17
EVS experience.	

Sunday



Planning my learning objectives

Why plan them? Having a plan and setting goals means that you are willing to search and take full advantage of the resources and opportunities.

Interesting things to have in mind when setting your goals:

Relate them with your learning interests and expectations.



Try to make them as concrete and realistic as possible.



Draw them up in a positive way (write what "you do want to do", not what "you do not want to do").

In the following page, you can find a table with a method you can use to plan your learning objectives, a table taken from the manual "Youthpass in the EVS training cycle".

> Obviously, these goals are not fixed. They might change and you will be constantly surprised by new interests that you will come up with or set goals that will disappear in the way. The EVS experience is an adventure, and as such, flexibility and adaptability are fundamental.



You can find other methods for planning your learning goals here:

http://youthpassprocess.eu/I2I/

Reviewing your learning goals

plished (1-5)	accomplished	the future

Writing down what I have learnt

If you review what you have done in those weeks, looking through your agenda, you can reflect on what you have learned through those experiences and find the relevant competence. If you have any doubts about the competences, you can always consult them on page 33.

0.000.0	the compe	, ,	,	mays con	sait tileii	. o page	55.
What type of competence is it?							
When did I learn it?							
Who helped me in it?							
How did I learn it?							
What did I learn?							

It can be useful to set your goals for every part of you EVS, your activities, your free time...

	ctivities, y	oai ii cc t			
When do I plan to do it?					
Who can help me to archieve it?					
What do I want to learn? How do I want to learn it?					
What do I want to learn?					





Note that you can use this agenda to write down "past" things in order to remember them later if they are important for you or if you think that you have learned something through them. But you can also write down future things: have you planned your holidays? Or the dates of your mid-term evaluation?

		you plained yo	<u> </u>	•	
::	Sunday				
Month:	Saturday				
Year:	Friday				
I	Thursday				
	Tuesday Wednesday Thursday				
	Tuesday				
	Monday				





Sunday			
Saturday			
Friday			
Thursday			
Tuesday Wednesday Thursday			
Tuesday			
Monday			




Wednesday

Tuesday

Monday

Note that you can use this agenda to write down "past" things in order to remember them later if they are important for you or if you think that you have learned something through them. But you can also write down future things: have you planned your holidays? Or the dates of your mid-term evaluation?

	uvc	you plainica yo	ui fiolidays: Oi	the dates of yo	ai iiia teiiii ev	aldation:
=	Sunday					
MOTICIE	Saturday					
ıcaı.	Friday					
. 1101	Thursday					
were my inspiran	Wednesday					
ortant moments	Tuesday					
t ne most important moments were my inspiration .	Monday					



Writing down what I have learned

It is really important to take your time in order to reflect on what you have learned during these weeks. You can look through your agenda and note what you learned and how you learned it.

When did I learn it?					
Who helped me in it?					ing learning: his enables vou to
How did I learn it?					nere are two good reasons for identifying and documenting learning.
What did I learn?				•	ere are two good reasons;

learners, employers, colleagues or educational institutions.

Youthpass Unfolded Publication.

Rethinking your learning goals

When do I to do it?				
Who do I need ti help me in it?				
How do I want to learn it?				
What do I want to learn?				

wledge + Attitude).





Reviewing your learning goals

How can I use in the future				
Why it was or wasn't accomplished				
Grade of accom- plished (1-5)				
Goals				

Reviewing your learning goals

After reviewing everything you have learned until now, it can be a good moment to review and update your goals.



You can evaluate if the goals that you wrote on page 19 are being accomplished.

Goals	Grade of accom- plishmet (1-5)	Why it was or wasn't accomplished





Rethinking your learning goals

When am I plan- ning to do it?				
Who do I need to help me achieve it?				
How do I want to learn it?				It has already been a while since your FVS experience
What do I want to learn?				It has already been a whi

Below you can find an exercise. You can point out the learning outcomes already written down on pages 6, 9, 10, 24, 33, 35 and review if each one of them has the three necessary components in order to become a competence.




Attitude			
Ability			
Knowledge			
My learning outcomes			

EVS learning notebook

Competence

On December 2006, Life Long Learning European Framework was created. In that meeting, learning acquired through european programmes was structured in competences.

A competence is developed when learning includes knowledge to do something, **ability** to carry it out and the **attitude** to carry it out.



You can find more information about the competences in this webpage:

http://youthpassprocess.eu/8 competences/

Sunday			
Saturday			
Friday			
Thursday			
Tuesday Wednesday Thursday			
Tuesday			
Monday Tuesday			





Month:

Year:

"Difficult situations are the greatest learning opportunities"

Are you moving on your Youthpass process accompanied by some person? With whom?

Sunday Saturday Friday Thursday Wednesday Tuesday Monday

			Year	<u>:</u>	Month:	
7	Tuesday	Wednesday	Thursday	Friday	Saturday	Sunday



After the Mid-Term Evaluation

During the Mid-Term Evaluation seminar, you might have reflected a lot about your project, your learning and you might have discovered new tools and learned about new experiences or reflections of the other EVS volunteers. It can be a good moment to write down what you learned in the Mid-Term Evaluation seminar.







Reviewing your learning goals

Are your learning goals getting accomplished? Do you think you should change something in order to accomplish them? You have already written them down on page 19 and you reviewed them on page 26. biste en las páginas 19 y revisaste en la 26.

Why they have or haven,t been accomplishment				
Grade os accom- plishment (1-5)				
Objevtives				

Sum d'ou	Sunday		
Wonth:	Saturday		
Town over	FRICAY		
Thermoder	Interestay		
	Tuesday Wednesday		
Т.	l uesuay		
Monday	Monday		

EVS learning notebook





Write down what you have learnt

	y	<i>,</i> 110	V C I	Carr	• • • • • • • • • • • • • • • • • • • •	
When did I learn it?						
Who helped me in it? When did I learn it?						
How did I learn it?						
What did I learn?						

EVS learning notebook